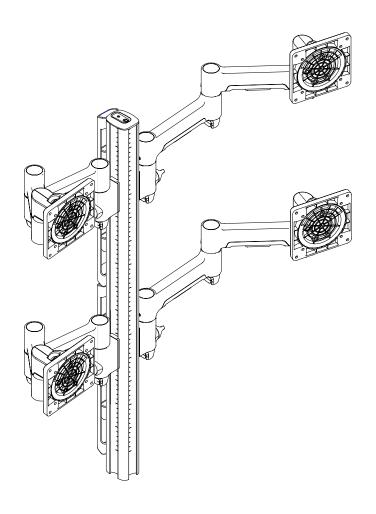


Technical Specification

AWMS-4-4675

Quad Monitor Mount on 750 Post



FEATURES

- Quad display mounting solution to suit most displays up to 30". Larger monitors within the weight capacity may be compatible, refer to Display Size (page 2).
- Balanced tilt mechanism for dynamic viewing angle selection.
- Display quick connect mechanism.
- Integrated 180° rotation limiter to prevent interference with walls and workstation dividers.
- Adjustable portrait-to-landscape rotation tension.
- Generous cable management guides cables discreetly down the arm to the work surface.

Display weight*

Flat display Curved display

Display depth

Tilt adjustment
Rotation adjustment
Vertical adjustment

VESA mounting Primary materials 0-12kg (0 - 26.5lb)

0-10kg (0 - 22lb) Up to 140mm (5.5")

+40° / -15°

+/-95°

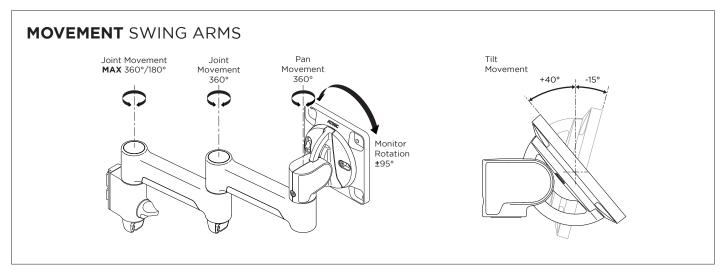
668mm (26.3") 75x75 100x100 Aluminium, Steel,

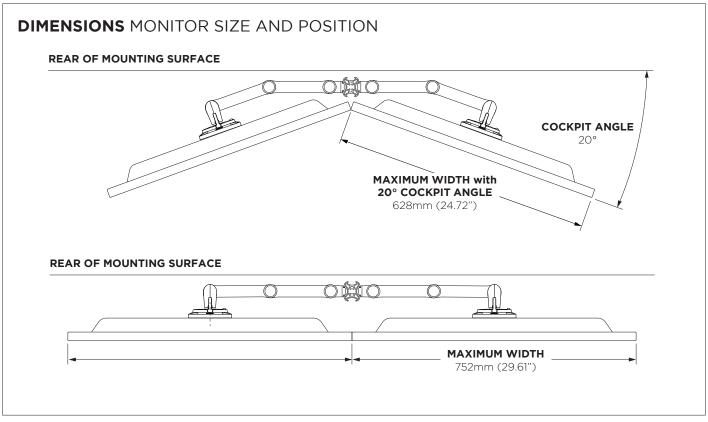
Engineering Polymers

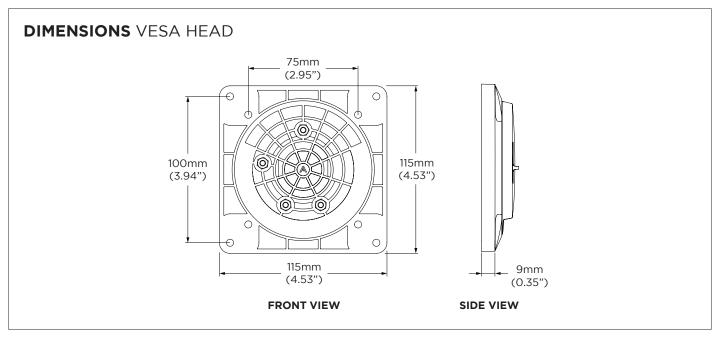
WARRANTY

10 years limited

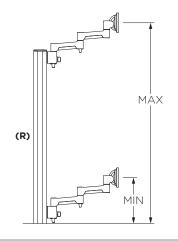
^{*} Deep devices (such as all-in-one PCs) and offset VESA locations exert additional leverage that can exceed the capacity of the mount even though the monitor weight may be within the stated range. Please contact Atdec if you would like further information.







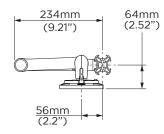
DIMENSIONS SWING ARMS ON 750 POST



HEIGHT ON 750 POST *C CLAMP INCREASES MINIMUM HEIGHT ON POST BY 26MM (1")	MIN	MAX	RANGE (R)
	245mm* (9.65")	913mm (35.94")	668mm* (26.3")

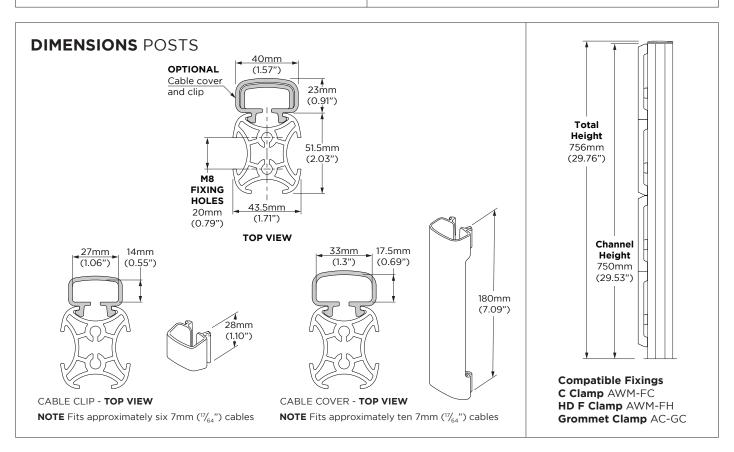
DIMENSIONS SWING ARMS ON POST

Post Side Attachment



NOTE: Shown at minimum extension

MIN. 115mm (4.53") MAX. 448mm (17.64") 60mm (2.36") 160mm (6.30") 68mm (2.68")



DESK FIXING OPTIONS

Below are the fixing options available for this solution. For more information and detailed specifications for these products please see the separate Technical Specifications available on the Atdec website.

NOTE: Chosen desk fixing must be added to this solution code when ordering.

